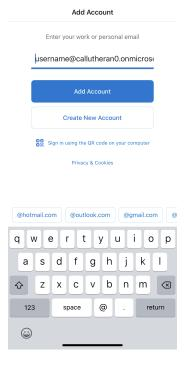
OWA (Outlook Web Access) for iOS Last Modified on 10/21/2022 2:15 pm PDT

1. Go to the App Store on your iPhone or iPad, search for Microsoft Outlook and download the app.

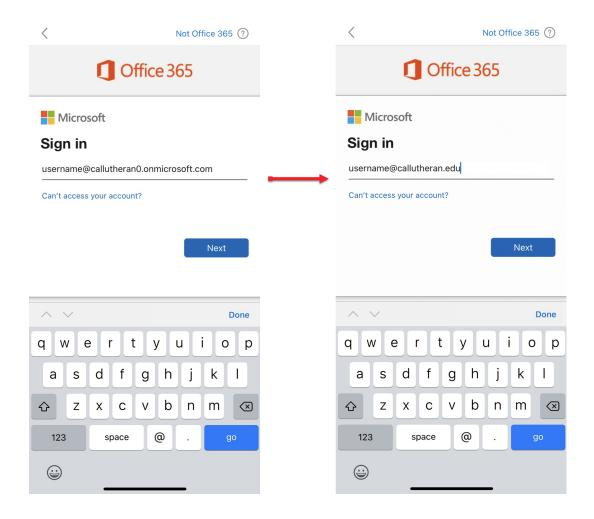


- 2. Launch the Microsoft Outlook App on your device.
- 3. Enter the following information in the field for your email address:
 - {username}@callutheran0.onmicrosoft.com (*Note this domain is Cal Lutheran Zero*)

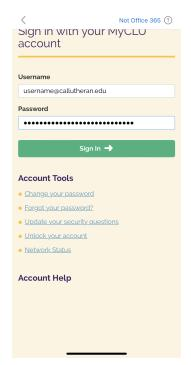
Tap Add Account



 $4. \ \ On the Sign In screen, change the email address to \{username\} @ callutheran.edu (or @plts.edu) then tap \ \textbf{Next}.$



5. Enter your password on the Cal Lutheran Login site and tap **Sign In**:



6. Once added, you will be prompted if you would like to add another account, tap **Maybe Later**.



Would you like to add another account?

Maybe Later

Λd